

















COLOUR LINE SHEET

FABRIC NAME	65% Polyester 35% Cotton Twill 2/1 Workwear Fabric
Serial number	SK8107
Material	65%Polyester,35%Cotton
Yarn Count	20x16
Density	128x60
Weight	235(g/ m²)
Thickness	Medium Weight
Width	150cm
weave	Twill 2/1S
finish	Crease Resist
key Features	Anti-wrinkle and ironing free

COLOUR	INDEX CODE	SHADE
 1526-03	1526	03
 1526-04	1526	04
 1526-06	1526	06
 1526-07	1526	07
 1526-08	1526	08
 1526-14	1526	14
 1526-27	1526	27
 1526-31	1526	31
 1526-40	1526	40
 1526-44	1526	44

	1526-46	1526	46
	1526-47	1526	47
	1526-48	1526	48
	1526-60	1526	60
	WHITE SUPER	000014	wht
	K-BLACK	911052	spc

No bleaching.

The colour range shown is subject to change. Please contact us for information on the range, new additions, and colours available through the special dye service which may be subject to minimum meterage orders. Colour references are a guide only. For better shade indication please request our "fabric and colour selector" or a fabric sample.